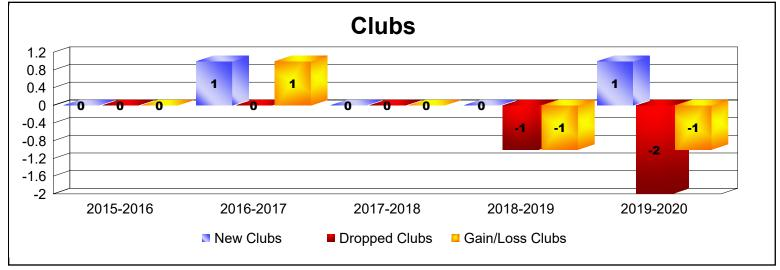
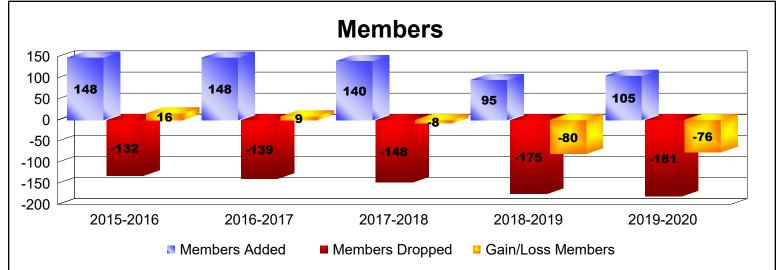
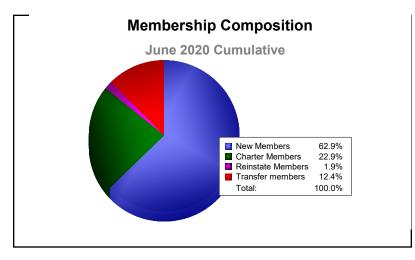
District 20 Y

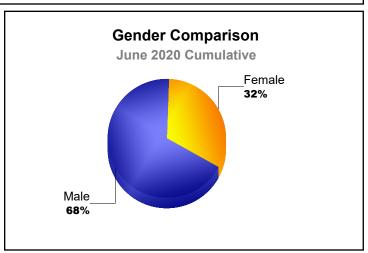
As of June 2020 Cumulative

Year	New Clubs	Dropped Clubs	Gain/ Loss Clubs	New Members	Charter Members	Reinstate Members	Transfer Members	Total Member Added	Total Members Dropped	Gain/ Loss Members
2015-2016	0	0	0	137	0	2	9	148	-132	16
2016-2017	1	0	1	114	27	4	3	148	-139	9
2017-2018	0	0	0	129	1	7	3	140	-148	-8
2018-2019	0	-1	-1	78	0	10	7	95	-175	-80
2019-2020	1	-2	-1	66	24	2	13	105	-181	-76
Average	0	-1	0	105	10	5	7	127	-155	-28









MBR0065 Page 1 of 1 7/7/2020 3:46:30AM